RESEARCH



Ranking Research Methodology by Risk a cross-sectional study to determine the opinion of research ethics committee members

Simon E. Kolstoe^{1*}, Jennifer Durning^{2,3}, Jennifer Yost² and Silviya Aleksandrova-Yankulovska⁴

Abstract

Background When reviewing a protocol, research ethics committees (RECs, equivalent to institutional review boards — IRBs) have the responsibility to consider whether the proposed research is justified. If research is not justified, it can waste participants' time, researchers' time and resources. As RECs are not constituted to cover all areas of scientific or academic expertise, it can be difficult for RECs to decide whether research is scientifically or meth-odologically justified especially in the absence of authoritative (often in the form of systematic) reviews. Where such reviews are absent, some have argued that RECs should insist on a new review of existing evidence as a condition of the REC favourable opinion. However, as RECs review a wide range of research, such requests must be proportionate to the type, and extent, of proposed projects. Risk is one factor that may influence the extent of evidence need for a REC to determine that the new project is justified, but not the only factor. The aim of the work described here was to determine whether REC members and researchers specifically link risk to the type of research methodology, and if so, whether this link could be used to help guide the need for systematic, or other, types of reviews.

Method We conducted a cross-sectional study, gathering data between November 2020 and January 2021, to examine whether proposed research methodologies impact how RECs perceive risk to participants. We presented 31 research methodologies to REC members and researchers in the form of an international survey.

Results We collected 283 responses that included both qualitative and quantitative data as to how research methodology impacts perceptions of risk to participants. We used the data to conclude that RECs did see a link between risk and type of research. We therefore constructed a hierarchy of risk with Phase 1 and 2 clinical trials, and clinical psychology/psychiatry intervention studies, at the top (i.e. viewed as most risky).

Conclusions We discuss whether this hierarchy is useful for guiding RECs as to the level of scientific justification that they should seek when reviewing proposed research protocols, and present a one-page guidance sheet to help RECs during their reviews.

Keywords Ethics committees, Institutional review boards, Research methodology, Risk, Harm, Systematic reviews, REC, IRB

*Correspondence: Simon E. Kolstoe simon.kolstoe@port.ac.uk Full list of author information is available at the end of the article



© The Author(s) 2023. **Open Access** This article is licensed under a Creative Commons Attribution 4.0 International License, which permits use, sharing, adaptation, distribution and reproduction in any medium or format, as long as you give appropriate credit to the original author(s) and the source, provide a link to the Creative Commons licence, and indicate if changes were made. The images or other third party material in this article are included in the article's Creative Commons licence, unless indicated otherwise in a credit line to the material. If material is not included in the article's Creative Commons licence and your intended use is not permitted by statutory regulation or exceeds the permitted use, you will need to obtain permission directly from the copyright holder. To view a copy of this licence, visit http://creativecommons.org/licenses/by/4.0/. The Creative Commons Public Domain Dedication waiver (http://creativecommons.org/publicdomain/zero/1.0/) applies to the data made available in this article, unless otherwise stated in a credit line to the data.

Background

Ethics review conducted by research ethics committees (RECs, or institutional review boards — IRBs in the US) seldom require researchers to produce a systematic summary, or review, of the literature relating to the research question and proposed protocol [1, 2]. Instead, applicants to RECs normally provide a short summary as to the relevance, and thus justification, of their proposed study [3]. However, RECs are historically criticised for not having sufficient specialist expertise to review the methodology of all the different types of projects that are presented to them [4]. They are also often criticised for slow review times and being overly bureaucratic [5]. As a consequence, if they acknowledge their lack of expertise in relation to a certain piece of research, and thus their need for more information, they face the difficult decision of either accepting the research teams justification at face value, which could lead to unethical research, or slow the review process by seeking reassurance by requesting additional reviews including, on occasion, full systematic reviews. Although some argue that it is not really the RECs role to consider research justification or methodology [6], in practice, the ethical aspects of projects can seldom be cleanly separated from the technical details of the research [7]. Bad science is bad ethics.

A formal systematic review can be used as evidence for an objective, up to date, summary of prior findings that researchers can use to justify their research plans. As systematic reviews play an important role in the setting of research priorities, RECs may well expect to see such reviews especially for large and well-funded clinical studies. However, a proportionate approach is needed for other types of studies because, assuming that a systematic review does not already exist, there is often not the time or funding to produce extensive, time-consuming, and expensive, reviews for every research question or protocol. But there is as yet little understanding as to what type of review is needed to justify different types of research.

Between 2018 and 2023, the European Commission funded the evidence-based research (EVBRES) consortium "To encourage researchers and other stakeholders to use an Evidence-Based Research (EBR) approach while carrying out and supporting clinical research – thus avoiding redundant research" [8]. One working group within this project focussed specifically on the role of RECs in encouraging better use of evidence. Following a scoping review (Kolstoe & Munro 2018, student project, unpublished) and 2-year consultation among the EVBRES participants (which included a number of experienced ethics committee members and chairs), the role of risk was hypothesised as an important aspect that REC members take into account when considering the suitability of a researcher's justification for their proposed project.

The aim of this study was therefore to explore empirically how REC members understand risk in relation to research methodology, by conducting a mixed-methods questionnaire among ethics committee members and others in the research community. We tested whether a feasible hierarchy of research methodologies could be created based upon risk by examining the qualitative data (also collected in the questionnaire) as to how REC members and researchers link the idea of risk to the need for different levels of justification when research is presented to them for review. As the major output of the EVBRES working group, we propose a one-page information sheet that can be used as a guide for RECs when reviewing studies.

Methods

Study design

The overall study design was a cross-sectional survey among REC members and researchers conducted between November 2020 and January 2021. The protocol was developed as described below, and not published in advance. The questionnaire was designed specifically for this study.

Questionnaire design

There is a considerable literature relating to different types of research design [9]. Based on this, and discussions among the authors and members of the European-funded EVBRES consortium, we identified 31 research methodologies commonly reviewed by RECs (see Table 1).

The working group agreed a definition of risk that focussed specifically on research participants:

The likelihood and subsequent effect of physical, psychological, social or other harms on the research participant.

And it was noted that although RECs normally look at risk in the context of benefits and safeguards, this questionnaire was to focus specifically on risks that may come directly from the research methodology. This was described in the questionnaire by the statement:

We acknowledge that ethics committees/IRBs (and others) often weigh the acceptability of risk in light of potential benefits. However, in this survey, we are specifically trying to understand the contribution of research design types to overall risk assessments.

The questionnaire opened with a number of demographic questions, including three questions probing whether concepts of anonymity or consent can be viewed

Table 1 List of research methodologies

General category	Methodology
Questionnaires	Nonintrusive questionnaire study
	Intrusive questionnaire study
	Validated clinical questionnaire study, e.g. with the possibility of being used to make a clinical diagnosis
Interviews	Nonintrusive interview telephone (audio only)
	Nonintrusive interview online (video and audio)
	Nonintrusive interview face to face
	Intrusive interview telephone (audio only)
	Intrusive interview online (video and audio)
	Intrusive interview face to face
Focus groups	Nonintrusive focus group remote (video conferencing)
	Nonintrusive focus group face to face
	Intrusive focus group remote (video conferencing)
	Intrusive focus group face to face
Intervention studies	Minor psychological or behavioural intervention study, e.g. subtle (designed to be unnoticed) changes to surroundings or ways information is presented or services delivered
	Major psychological or behavioural intervention study, e.g. overt changes to surroundings or how information is presented or services delivered
	Clinical psychology/psychiatry intervention study, e.g. involving the care of participants with diagnosed mental health conditions
	Physiological intervention study, e.g. different exercise regimens
Clinical/drug studies	Randomised nondrug clinical study (e.g. different patient groups assigned to different therapies)
	Phase I clinical trial ("first-in-man" administration of a new drug compound to around 20 people to test safety)
	Phase II clinical trial (to determine if the drug works (efficacy), usually in about 200 people)
	Phase III clinical trial (larger test of efficacy and acceptability, usually in about 2000 people)
	Phase IV clinical trial (post-marketing studies, usually long term once drug is being prescribed/used regularly)
Genetic research	Whole genome sequencing (where the whole genetic code unique to an individual will be determined)
	Genetic testing (small number of genes/markers) with no clinical significance (i.e. related to hair colour, general exercise performance)
	Genetic testing (small number of genes/markers) with clinical significance (e.g. related to potential/current diseases)
Observational studies	Observational study in public spaces, e.g. train stations, in parks
	Observational study in private space, e.g. in hospital wards, classrooms
Data studies	Anonymous secondary data analysis (analysing previously collected data sets without being able to identify who the data comes from)
	Identifiable secondary data analysis (analysing previously collected data sets and being able to identify who the data comes from)
	Anonymous secondary analysis of healthcare data
	Identifiable secondary analysis of healthcare data

as mitigations for risks (see Supplementary information for wording of questions).

Following the demographic questions, the 31 research methodologies were presented alongside a 10-point Likert scale from "1: Not At All Risky" to "10: Extremely Risky". The 31 methodologies were presented as groups of related methodologies under the headings in Table 1. Identical instructions were included on each page:

On a scale of 1 (not at all risky) to 10 (extremely risky) what level of risk do you think is generally

characteristic of the following types of research design?

As a number of study types included the word "intrusive" defined for participants as follows:

We will use the word 'intrusive' to mean research exploring significant factors affecting the participant (or their family's or community's) health, well-being and security (financial, physical etc.).

And a reminder of this definition was placed on every page where the word intrusive was used.

After the questions on study methodologies, a final open-text question was added to gather qualitative data and allow participants to express any other views they might hold:

Finally, in designing this survey, we appreciate that risk is often very context dependent and linked to the potential benefits of the study being evaluated. However, the aim of this survey has been to try to quantify how the type of research design, in broad and general terms, contributes to the understanding of overall risks to research participants. If you would like to make any additional comments in relation to this survey or the topic of risk please do so below (optional).

The full questionnaire can be found in the Supplementary information.

Ethics, hosting, recruitment and dissemination

The research design and questionnaire were reviewed and given a favourable opinion by the University of Portsmouth (UK) Science and Health Faculty Ethics Committee (review number: SHFEC 2020-78). It was subsequently hosted on the Jisc survey platform (formerly Bristol Online Survey) [10] and open between 12th November 2020 and 22nd January 2021. Links to the survey were disseminated to the contacts listed in Table 2 by email (see Supplementary information), with the request to pass the survey on to anyone else that respondents thought might be interested (snow-ball sampling).

As this was an anonymous survey, no explicit participant information sheet or consent form was used, however, a brief statement as to the purpose of the survey and how to find out more information was included on the first page of the survey, followed by a consent item, and then a brief thank you and reminder of the link to the overall project were added at the end (see Supplementary information).

Table 2 Initial dissemination list

Data analysis

Descriptive statistics were used to describe the quantitative data from the questionnaire. Demographic questions and questions on anonymity and consent were summarised using frequencies and percentages. Responses for ranking of each of the 31 research methodologies were summarised using frequencies, percentages and means. Using the mean score for each of the 31 research methodologies, a hierarchy of research designs based on risk relating to each research methodology was created. Kendall rank correlation applying a *P*-value of 0.05 was used to investigate agreement or concordance in ranking of each research methodology by role (researcher, research ethics committee member, both, neither) and geographic area of employment.

The qualitative data from the open-text question was coded independently by two researchers to identify and agree on themes. The number of comments coded to each theme was presented numerically, while the content of the comments was used to contextualise the quantitative data. The raw data, coded to themes, has been included in the Supplementary materials.

Results

Two-hundred and eighty-three responses were received for the survey from respondents described in Fig. 1, located mostly in the UK (51%), Australia or New Zealand (29%) and the EU (14%). There was an almost identical one-third to two-third split between respondents who thought that either anonymity or consent made a contribution to risk (Table 3 and Fig. 1).

Risks based on methodology

The Likert scales provided a 10-point distribution for each of the 31 study types describing respondents' perception of risk. The responses are summarised in Table 4. Statistical analysis demonstrated consistent, shared views in the ranking between role and geographic area of employment (see Supplementary information).

Country	Contact						
UK	Chairs of RECs at the University of Portsmouth						
UK	Members of the UK Ministry of Defence research ethics committee						
UK	Members of the Public Health England research ethics committee (now known as the UK Health Security Agencies Research Ethics and Governance group UKHSA REGG).						
UK	Members of the UK's Health Research Authority (HRA) Hampshire A REC						
UK	Members of the HRA Confidentiality Advisory Group (CAG)						
Australia	The email list of the Australian Health Research Ethics Committee network						
UK/international	The UK Health Research Authority communications team, asking them to circulate among members						
EU/international	Various contacts at EUREC (a EU ethics committee organisation) and within the European Commission's ethics directorate with a request to circulate among email lists						
International	Other contacts known to the research team						

For research in general (of all design types), do you think that anonymity (i.e. researchers not being able to link data/observations with specific participants) makes research less risky?

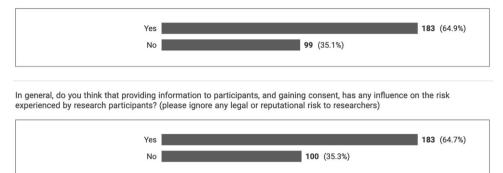


Fig. 1 Relation of anonymity and consent to perceptions of risk

Table 3 Characteristics of survey respondents

Demographic question	Yes	No	
Do you hold a higher research degree (e.g. MA, MSc, PhD, MD?)	227 (80.2%)	56 (19.8%)	
Are you a registered clinician?	86 (30.4%)	197 (69.6%)	
Is conducting research explicitly in your job title?	144 (50.9%)	139 (49.1%)	
Have you ever been listed as an author on a paper in a peer-reviewed journal?	229 (80.9%)	54 (19.1%)	
Would you consider yourself as a researcher, research ethics committee member, be	oth or neither?		
Researcher	48 (17%)		
Research ethics committee member	96 (33.9%)		
Both	126 (44.5%)		
Neither	13 (4.6%)		
How much professional research experience do you have?			
Up to 5 years	40 (14.1%)		
From 5 to 10 years	38 (13.4%)		
From 10 to 20 years	65 (23%)		
More than 20 years	98 (34.6%)		
Not applicable	42 (14.8%)		
In which area is your main employer registered?			
Africa	0 (0%)		
Australia or New Zealand	82 (29.3%)		
Mexico, Central or South America	2 (0.7%)		
European Union	40 (14.3%)		
Middle East	0 (0%)		
Other European (non-EU) country	10 (3.6%)		
UK	143 (51.1%		
USA or Canada	3 (1.1%)		

Guided by this empirically derived hierarchy of risk, we then designed a one-page information sheet for use by REC members when conducting reviews (Fig. 2). Following introductory comments warning about bias in research literature, the option to seek additional peer review and a reminder that considering risk to participants is a central role of ethics review, we highlighted which research methodology fell into which of the four risk levels so as to inform REC conversations relating to study justification.

Qualitative data

Eighty-seven free text comments were made. The text was coded by two investigators who discussed and agreed themes, as presented in Table 5.

Table 4 Risk scores for the different research methodologies. Following study name, columns 1 through 10 indicate percentage of respondents assigning each score. Brown > 30%, dark red > 20%, pink > 15% and rose > 10%. The final column shows overall mean score (scale 1 to 10) with green < 2.5 lowest risk, yellow between 2.5 and 5 low risk, orange between 5 and 7.5 high risk, red between 7.5 and 10 highest risk

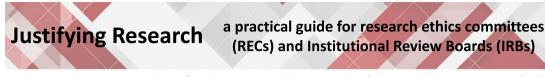
Name (Normical sectorNormical sectorNor	Study type	1	2	3	4	5	6	7	8	9	10	Mean
QuesternationUUU<		all										score
IntravieInt	Questionnaire											
NameNo.	Non-intrusive	24.4	37.8	18.4	9.9	5.3	2.5	1.8	0	0	0	2.48
InterviewVVVVVVVVVInterview15.25.41.5.4 </td <td>Intrusive</td> <td>1.4</td> <td>4.6</td> <td>13.1</td> <td>8.5</td> <td>13.1</td> <td>11.3</td> <td>17.4</td> <td>17.7</td> <td>9.9</td> <td>2.8</td> <td>5.97</td>	Intrusive	1.4	4.6	13.1	8.5	13.1	11.3	17.4	17.7	9.9	2.8	5.97
Nomintrusive audio15.28120.68.28.98.73.51.40.403.33Nomintrusive raceo9.98.42.016.310.38.95.72.82.10.43.52Nomintrusive face to face2.14.01.1810.714.316.31.415.710.72.55.75.7Intrusive audio2.13.26.71.111.312.615.015.213.65.75.75.7Intrusive face to face2.13.26.71.111.312.615.615.23.66.05.7Nomintrusive face to face1.032.26.71.111.312.615.61.40.70.13.71Romintrusive face to face1.032.87.89.61.4512.414.519.99.06.76.3Nomintrusive face to face1.14.35.71.1312.112.115.612.414.519.99.06.76.3Intrusive video1.82.87.81.1311.312.115.51.61.40.70.33.71Intrusive video1.82.87.81.131.131.21.51.51.40.7 <td>Validated clinical</td> <td>3.2</td> <td>7.1</td> <td>11.7</td> <td>8.5</td> <td>13.8</td> <td>8.8</td> <td>15.5</td> <td>15.2</td> <td>9.5</td> <td>6.7</td> <td>5.92</td>	Validated clinical	3.2	7.1	11.7	8.5	13.8	8.8	15.5	15.2	9.5	6.7	5.92
Nomintrusive audio15.28120.68.28.98.73.51.40.403.33Nomintrusive raceo9.98.42.016.310.38.95.72.82.10.43.52Nomintrusive face to face2.14.01.1810.714.316.31.415.710.72.55.75.7Intrusive audio2.13.26.71.111.312.615.015.213.65.75.75.7Intrusive face to face2.13.26.71.111.312.615.615.23.66.05.7Nomintrusive face to face1.032.26.71.111.312.615.61.40.70.13.71Romintrusive face to face1.032.87.89.61.4512.414.519.99.06.76.3Nomintrusive face to face1.14.35.71.1312.112.115.612.414.519.99.06.76.3Intrusive video1.82.87.81.1311.312.115.51.61.40.70.33.71Intrusive video1.82.87.81.131.131.21.51.51.40.7 <td>Testeren</td> <td></td>	Testeren											
Nomintrusive videoNo		15.2	35.1	20.6	82	89	67	3.5	14	0.4	0	3.03
Image <th< td=""><td></td><td></td><td></td><td></td><td></td><td></td><td></td><td></td><td></td><td></td><td></td><td></td></th<>												
faceinti	Nonintrusive video	8.9	18.4	26.2	16.3	10.3	8.9	5.7	2.8	2.1	0.4	3.78
Intrusive audio 2.1 4.6 1.8 107 143 161 11.4 157 1.6 1.45 5 578 Intrusive video 2.5 3.2 6.7 11 11.3 14.5 14.9 16.3 14.5 5 6.0 Intrusive face to face 2.1 3.9 8.9 11.7 11.3 12.8 15.6 15.2 13.8 4.6 6.16 Focus group		9.2	24.5	27	10.6	13.5	7.8	3.5	3.2	0.4	0.4	3.52
Intrusive face to faceI.A. <td></td> <td>2.1</td> <td>4.6</td> <td>11.8</td> <td>10.7</td> <td>14.3</td> <td>16.1</td> <td>11.4</td> <td>15.7</td> <td>10.7</td> <td>2.5</td> <td>5.78</td>		2.1	4.6	11.8	10.7	14.3	16.1	11.4	15.7	10.7	2.5	5.78
Intrusive face to faceI.A. <td>Testerraises saides</td> <td>2.5</td> <td>2.2</td> <td>67</td> <td>11</td> <td>11.2</td> <td>14.5</td> <td>14.0</td> <td>16.2</td> <td>14.5</td> <td>6</td> <td>6.20</td>	Testerraises saides	2.5	2.2	67	11	11.2	14.5	14.0	16.2	14.5	6	6.20
Four FourierNomintrusive videoNo <t< td=""><td></td><td></td><td></td><td></td><td></td><td></td><td></td><td></td><td></td><td></td><td></td><td></td></t<>												
Nonintrusive video 10.3 22.3 24.5 13.1 12.1 6.4 4.3 0.7 0 3.63 Monintrusive face to 8.9 21.6 22.7 17.4 12.1 5 8.2 3.5 0.4 0.4 3.71 Intrusive video 1.8 2.8 7.8 9.6 14.5 12.4 14.5 19.9 9.9 6.7 6.31 Intrusive face to face 1.8 4.3 8.7 11.3 12.1 19.5 15.6 12.4 6.7 6.31 Minor psychological or oblawional 7.2 22.2 2.9 9.7 12.1 15.4 10.0 3.9 5.87 Oblayopy sychological or 1.8 4.3 8.2 14.2 17.1 13.2 13.5 13.9 10 3.9 5.87 Oblayopy sychological or 1.1 0 2.9 3.9 10.7 12.1 15.4 14.6 0.3 3.2 5.87 Physiological 1.1 0.4 1.1 6		2.1	3.9	8.9	11.7	11.5	12.8	15.6	15.2	15.8	4.0	0.10
Nonintrusive face tor faceNo. <th< td=""><td></td><td>10.3</td><td>22.3</td><td>24.5</td><td>13.1</td><td>12.1</td><td>6.4</td><td>6.4</td><td>4,3</td><td>0.7</td><td>0</td><td>3.63</td></th<>		10.3	22.3	24.5	13.1	12.1	6.4	6.4	4,3	0.7	0	3.63
faceimagei												
Intrusive face to faceInt <td>face</td> <td></td>	face											
Intervention studiesImage by the base of		1.8	2.8	7.8	9.6	14.5	12.4	14.5	19.9	9.9	6.7	6.31
Minor psychological or behavioural 7.2 22.2 21.9 17.9 12.2 9 5.7 2.9 1.1 0 3.71 Major psychological or behavioural 1.8 4.3 8.2 14.2 17.1 13.2 13.5 13.9 10 3.9 5.87 Clinical psychological 1.1 0. 2.9 3.9 10.7 12.1 15.4 2.0 20.4 13.6 7.30 Psychological 1.1 0.1 6.4 13.6 15.7 14.6 15.4 14.6 9.3 3.2 5.87 Clinical/rug studies 7.3 17.5 14.6 15.4 14.6 15.4 14.6 14.6 9.3 3.2 5.20 Phase It trial 0.7 0. 1.1 0.4 5.3 8.9 11.7 14.9 16.7 12.2 3.9 5.20 Phase It trial 0.4 0.1 1.4 0.4 11.5 11.6 11.6 11.6 12.5 </td <td>Intrusive face to face</td> <td>1.1</td> <td>4.3</td> <td>5.7</td> <td>11.3</td> <td>11.3</td> <td>12.1</td> <td>19.5</td> <td>15.6</td> <td>12.4</td> <td>6.7</td> <td>6.39</td>	Intrusive face to face	1.1	4.3	5.7	11.3	11.3	12.1	19.5	15.6	12.4	6.7	6.39
or behavioural (1)												
behavioural(n) <td>or behavioural</td> <td></td> <td></td> <td></td> <td></td> <td></td> <td></td> <td></td> <td></td> <td></td> <td>0</td> <td></td>	or behavioural										0	
Clinical psychology/nychiatry1.102.93.91.071.211.54202.041.367.30Physiological1.16.16.41.31.571.461.541.469.33.25.87Clinical/drug studiesRandomised non-drug1.89.31.531.720.61.259.31.253.23.25.87Phase I trial0.701.10.45.38.91.1714.916.7402.8.54Phase II trial0.401.83.68.910.715.714.916.7402.8.54Phase II trial0.41.14.38.214.1.1817.22.1512.29.31.575.7Phase II trial0.41.14.38.214.1.1817.22.1512.29.36.75Phase II trial0.41.14.38.214.1.1817.22.1512.19.36.75Phase II trial0.47.77.25.710.88.213.317.91.515.16.45Genetic testing no1.51.51.51.51.51.51.51.51.51.51.51.5Genetic testing no1.84.99.77.29.47.21.810.87.53.71.91.5Observational studies1.84.99.77.29.		1.8	4.3	8.2	14.2	17.1	13.2	13.5	13.9	10	3.9	5.87
Physiological 1.1 6.1 6.4 13.6 15.7 14.6 14.6 9.3 3.2 5.87 Clinical/drug studies Randomised non-drug 1.8 9.3 15.7 14.6 9.3 12.5 3.2 3.2 5.87 Phase It rial 0.7 0 1.1 0.4 5.3 8.9 11.7 14.9 16.7 40.2 5.3 Phase It rial 0.4 0. 1.8 3.6 8.9 10.7 15.7 24.9 20.3 13.9 2.33 Phase III rial 0.4 1.1 4.3 8.2 14 11.8 17.2 24.9 20.3 13.9 2.33 Phase III rial 0.4 1.1 4.3 8.2 14.4 18.8 17.2 24.9 20.3 13.9 2.33 Genetic research 2.9 13.2 10.7 14.8 4.8 2.9 13.3 17.9 14.5 15.5 13.7 14.9 6.45	Clinical	1.1	0	2.9	3.9	10.7	12.1	15.4	20	20.4	13.6	7.30
Randomised non-drug 1.8 9.3 15.3 11.7 20.6 12.5 9.3 12.5 3.2 3.9 5.20 Phase I trial 0.7 0 1.1 0.4 5.3 8.9 11.7 14.9 16.7 40.2 8.34 Phase II trial 0.4 0 1.8 3.6 8.9 10.7 15.7 24.9 20.3 13.9 753 Phase III trial 0.4 1.1 4.3 8.2 14 1.8 17.2 21.5 12.2 9.3 6.75 Phase III trial 0.4 1.1 4.3 8.2 14. 1.8 17.2 21.5 12.2 9.3 6.75 Opencit research 2.9 13.2 10.7 11.4 14.3 14.6 9.6 3.9 5.4 5.19 Genetic research 2.9 13.2 17.7 7.2 5.7 11.8 10.8 7.5 13.7 12.9 6.53 Genetic testing no		1.1	6.1	6.4	13.6	15.7	14.6	15.4	14.6	9.3	3.2	5.87
Randomised non-drug 1.8 9.3 15.3 11.7 20.6 12.5 9.3 12.5 3.2 3.9 5.20 Phase I trial 0.7 0 1.1 0.4 5.3 8.9 11.7 14.9 16.7 40.2 8.34 Phase II trial 0.4 0 1.8 3.6 8.9 10.7 15.7 24.9 20.3 13.9 753 Phase III trial 0.4 1.1 4.3 8.2 14 1.8 17.2 21.5 12.2 9.3 6.75 Phase III trial 0.4 1.1 4.3 8.2 14. 1.8 17.2 21.5 12.2 9.3 6.75 Opencit research 2.9 13.2 10.7 11.4 14.3 14.6 9.6 3.9 5.4 5.19 Genetic research 2.9 13.2 17.7 7.2 5.7 11.8 10.8 7.5 13.7 12.9 6.53 Genetic testing no	CP 1 1/1											
Phase II trial Q.4		1.8	9.3	15.3	11.7	20.6	12.5	9.3	12.5	3.2	3.9	5.20
Phase III trialQ.aQ.aQ.aQ.aQ.aQ.aQ.aQ.aQ.aQ.aPhase IV trialQ.aI.aQ.aI.aR.aI.a <td>Phase I trial</td> <td>0.7</td> <td>0</td> <td>1.1</td> <td>0.4</td> <td>5.3</td> <td>8.9</td> <td>11.7</td> <td>14.9</td> <td>16.7</td> <td>40.2</td> <td>8.34</td>	Phase I trial	0.7	0	1.1	0.4	5.3	8.9	11.7	14.9	16.7	40.2	8.34
Phase IV trial 2.9 13.9 13.2 10.7 11.4 14.3 14.6 9.0 9.9 5.4 5.19 Genetic research	Phase II trial	0.4	0	1.8	3.6	8.9	10.7	15.7	24.9	20.3	13.9	7.53
Genetic research Init of the second sec	Phase III trial	0.4	1.1	4.3	8.2	14	11.8	17.2	21.5	12.2	9.3	6.75
Whole genome sequencing 4.7 5.7 7.2 5.7 10.8 8.2 13.3 17.9 11.5 15.1 6.45 Genetic testing no clinical significance 7.5 18.3 15.1 10.4 9.7 11.8 10.8 7.5 13.8 17.9 11.5 15.1 6.45 Genetic testing clinical significance 1.8 4 9.7 7.2 9.4 7.2 18.7 15.5 13.7 12.9 6.53 Observational studies 21.4 27.5 17.1 10.0 11.1 3.6 5.0 2.9 0.7 0.7 0.7 3.13 Private spaces 6.4 17.1 14.3 15 10.7 7.9 8.9 2.1 3.2 4.53 Data studies 21.4 27.5 17.4 3.3 3.9 2.1 1.1 0.4 0 2.02 Identifiable secondary 4.5 18.8 13.8 1.7 10.3 13.8 7.1 4.6 3.2 </td <td>Phase IV trial</td> <td>2.9</td> <td>13.9</td> <td>13.2</td> <td>10.7</td> <td>11.4</td> <td>14.3</td> <td>14.6</td> <td>9.6</td> <td>3.9</td> <td>5.4</td> <td>5.19</td>	Phase IV trial	2.9	13.9	13.2	10.7	11.4	14.3	14.6	9.6	3.9	5.4	5.19
Whole genome sequencing 4.7 5.7 7.2 5.7 10.8 8.2 13.3 17.9 11.5 15.1 6.45 Genetic testing no clinical significance 7.5 18.3 15.1 10.4 9.7 11.8 10.8 7.5 13.8 17.9 11.5 15.1 6.45 Genetic testing clinical significance 1.8 4 9.7 7.2 9.4 7.2 18.7 15.5 13.7 12.9 6.53 Observational studies 2.14 2.75 17.1 10.0 11.1 3.6 5.0 2.9 0.7 0.7 0.7 3.13 Private spaces 6.4 17.1 14.3 15 10.7 7.9 8.9 2.1 3.2 4.53 Data studies 2.14 2.75 17.4 3.3 3.9 2.1 1.1 0.4 0 2.02 Identifiable secondary 4.5 18.8 13.8 1.7 10.3 13.8 7.1 4.6 3.2 </td <td>Genetic research</td> <td></td>	Genetic research											
Genetic testing no clinical significance 7.5 18.3 15.1 10.4 9.7 11.8 10.8 7.5 3.9 5.0 4.65 Genetic testing clinical significance 1.8 4 9.7 7.2 9.4 7.2 18.7 15.5 13.7 12.9 653 Observational studies 5 7.2 9.4 7.2 18.7 15.5 13.7 12.9 653 Private spaces 21.4 27.5 17.1 10.0 11.1 3.6 5.0 2.9 0.7 0.7 3.13 Private spaces 21.4 27.5 17.1 10.0 11.1 3.6 5.0 2.9 0.7 0.7 3.3 Data studies 17.1 14.3 14.3 15.0 10.7 7.9 8.9 2.1 3.2 4.5 Anonymous secondary 2.1 14.5 18.8 13.8 1.7 10.3 13.8 7.1 4.6 3.2 4.88 health care	Whole genome	4.7	5.7	7.2	5.7	10.8	8.2	13.3	17.9	11.5	15.1	6.45
Genetic testing clinical 1.8 4 9.7 7.2 9.4 7.2 18.7 15.5 13.7 12.9 6.53 Observational studies	Genetic testing no	7.5	18.3	15.1	10.4	9.7	11.8	10.8	7.5	3.9	5	4.65
Observational studies 21.4 27.5 17.1 10.0 11.1 3.6 5.0 2.9 0.7 0.7 3.13 Private spaces 21.4 27.5 17.1 10.0 11.1 3.6 5.0 2.9 0.7 0.7 3.13 Private spaces 6.4 17.1 14.3 14.3 15 10.7 7.9 8.9 2.1 3.2 4.53 Data studies 12.5 4.3 3.9 2.1 1.1 0.6 0.4 0 2.02 Identifiable secondary 2.1 14.5 18.8 13.8 1.7 10.3 13.8 7.1 4.6 3.2 4.88 Anonymous secondary 2.5 12.5 13.5 4.3 10.3 13.8 7.1 4.6 3.2 4.88 Identifiable secondary 2.8 12.8 13.5 9.6 13.8 5.2 12.8 13.5 7.8 7.4 5.55	Genetic testing clinical	1.8	4	9.7	7.2	9.4	7.2	18.7	15.5	13.7	12.9	6.53
Public spaces 21.4 27.5 17.1 10.0 11.1 3.6 5.0 2.9 0.7 0.7 3.13 Private spaces 6.4 17.1 14.3 14.3 15 10.7 7.9 8.9 2.1 3.2 4.53 Data studies	-	I										
Private spaces 6.4 17.1 14.3 14.3 15 10.7 7.9 8.9 2.1 3.2 4.53 Data studies Anonymous secondary 45.2 30.6 12.5 4.3 3.9 2.1 1.1 0 0.4 0 2.02 Identifiable secondary 2.1 14.5 18.8 13.8 11.7 10.3 13.8 7.1 4.6 3.2 4.88 Anonymous secondary 25.9 25.3 13.5 4.3 10.3 4.6 3.2 1.4 0 2.68 Identifiable secondary 2.8 12.8 13.5 9.6 11.3 8.5 12.8 13.5 7.8 7.8 7.4 5.55		21.4	27.5	17.1	10.0	11.1	3.6	5.0	2.9	0.7	0.7	3.13
Data studies Data studies State Stud	*											
Anonymous secondary 45.2 30.6 12.5 4.3 3.9 2.1 1.1 0 0.4 0 2.02 Identifiable secondary 2.1 14.5 18.8 13.8 11.7 10.3 13.8 7.1 4.6 3.2 4.88 Anonymous secondary 35.9 25.3 13.5 4.3 10.3 4.6 3.2 1.4 1.4 0 2.68 health care 2.8 12.8 13.5 9.6 11.3 8.5 12.8 13.5 7.8 7.4 5.55	-											
Identifiable secondary 2.1 14.5 18.8 13.8 11.7 10.3 13.8 7.1 4.6 3.2 4.88 Anonymous secondary 25.9 25.3 13.5 4.3 10.3 4.6 3.2 1.4 1.4 0 2.68 Identifiable secondary 2.8 12.8 13.5 9.6 11.3 8.5 12.8 13.5 7.8 7.4 5.55												
Anonymous secondary 35.9 25.3 13.5 4.3 10.3 4.6 3.2 1.4 1.4 0 2.68 health care 2.8 12.8 13.5 9.6 11.3 8.5 12.8 13.5 7.8 7.4 5.55												
health care Identifiable secondary 2.8 12.8 13.5 9.6 11.3 8.5 12.8 13.5 7.4 5.55	Identifiable secondary	2.1	14.5	18.8	13.8	11.7	10.3	13.8	7.1	4.6	3.2	
		35.9	25.3	13.5	4.3	10.3	4.6	3.2	1.4	1.4	0	2.68
		2.8	12.8	13.5	9.6	11.3	8.5	12.8	13.5	7.8	7.4	5.55

Discussion

The three types of studies with the highest perceived level of risk with mean scores above 7.5 in our 10-point Likert scale were the Phase I and II clinical trials and psychology/psychiatry intervention studclinical ies. If strength of study justification is to be linked to perceptions of risk, these would be the types of studies that require the highest level of scientific evidence in the form of a systematic review. However, if, as is often the case, a systematic review cannot be referenced, it may be problematic for a REC to either reject the study outright or base their favourable opinion on the production of a systematic review (among any other requests relating to recruitment, etc.). As such, while our work indicates that RECs should be careful in the absence of a systematic review for these types of studies, they should instead seek pragmatic alternatives such as requiring evidence of a robust, independent, peer review. However, even this compromise can sometimes be difficult in commercially sensitive Phase 1 trials where sponsors and contract research organisation are reticent to share commercially sensitive protocols. Here, the solution might be asking to see review by expert regulators such as the UK's Medicines and Healthcare products Regulatory Agency (MHRA) or US's Food and Drug Administration (FDA), which are often legally required in parallel to the REC review. Regardless of the exact solution, our results indicate that RECs should in general seek a high level of justification for these three types of studies.

Fifteen different study methodologies were included in the second group (with a risk score above 5, i.e. the middle of our Likert scale), where a systematic review would be ideal, but other types of review may suffice. This raises the interesting question as to the difference between review methodologies. The literature in this area is often conflicting with attempts made to define multiple different review methodologies such as scoping reviews, umbrella reviews, rapid reviews, narrative reviews and meta-analysis. It is beyond the scope of this project to also propose a hierarchy of review types, but it might be possible to envisage a model where types of reviews were approximately mapped onto level of risk (Fig. 3). In our figure, we suggest that the minimum level of justification may be taking the researcher's word that the project is worthwhile, the maximum being a full systematic review and then different other types of review coupled (or not) with independent peer review occupying the intervening space.

We mapped the remaining thirteen study types that respondents to our survey ranked as requiring lower levels of justification onto Fig. 3. This is not to say that a systematic, or other, type of review is not needed for



When assessing a new protocol RECs/IRBs have a responsibility to consider if the proposed research is scientifically justified. If a project is not appropriately justified it can waste participants' time, researchers' time, and research resources. As RECs/IRBs are not constituted for scientific expertise, and there are many different types of research and research justifications, this information sheet provides potential discussion points for RECs/IRBs to consider when making this difficult decision. This information was put together using empirical research funded by the EU COST action:



Points for committees to consider when reviewing the justification of a study:

1) Literature reviews can be biased

There are many different ways to review the scientific literature. The most robust and exhaustive is called a systematic review, but these are complex pieces of research in themselves. More common literature reviews will refer to selected previous studies and papers, but it can be difficult to know whether such reviews are biased. It is therefore always important to remember that in the absence of a published systematic review, the justification provided by researchers for their project may be biased.

2) Ask to see peer reviews

If a REC/IRB is worried about the justification for a protocol, asking for an independent peer review from one or more scientific experts can help provide reassurance. If you are not sure how independent or expert a peer review is, keep asking for reviews until you are satisfied.

3) Consider risk to participants

In empirical research conducted by the EVBRES project, we asked respondents who were members of RECs/IRBs and/or researchers to rank research methodologies based on perceived risk to participants. While all projects do need to be considered independently, the following tables indicate the type of methodologies that might require stronger scientific isstifications:

Very Strong Justification: (e.g. systematic review and expert, independent peer review)

- Phase I Clinical Trial
- Phase II Clinical Trial
- Clinical Psychology/ Psychiatry
 Intervention Study

For more information and a discussion of our empirical work see: Kolstoe et al. (2023) Ranking research methodology by risk – a cross-sectional study to determine the opinion of Research Ethics Committee members in BMC Systematic Reviews: https://systematicreviewsjournal.biomedc entral.com/

Weaker Justifications acceptable:

- Anonymous Secondary
 Analysis of Healthcare Data
- Non-intrusive Questionnaire
 Study
- Anonymous Secondary Data
 Analysis

Strong Justification:

(e.g. scoping review, rapid evidence synthesis etc. and expert peer review

- Phase III Clinical Trial
- Genetic Testing with Clinical Significance
- Whole Genome Sequencing
- Intrusive Focus Group (face-to-face)
- Intrusive Focus Group (race-to-race)
 Intrusive Focus group (remote via video conferencing)
- Intrusive interview (online with video and audio)
- Intrusive interview (face-to-face)
- Intrusive Interview (lace-to-lace
 Intrusive Questionnaire Study
- Physiological Intervention Study
- Validated Clinical Questionnaire Study
- Major Psychological or Behavioural Intervention Study (overt)
- Intrusive Interview Telephone (audio only)
- Identifiable Secondary Analysis of Healthcare Data
 - Phase IV Clinical Trial
- Randomised Non-Drug Clinical Study

Sufficient Justification: (e.g. referenced review of literature

and peer review)Identifiable Secondary Data Analysis

- Genetic Testing with no Clinical Significance
- Observational Study in Private Spaces
- Non-intrusive Interview Online (video and audio)
- Minor Psychological or Behavioural Intervention Study (subtle)
- Non-intrusive Focus Group (face-toface)
- Non-intrusive Focus Group (remote video conferencing)
- Non-intrusive Interview (face-toface)
- Observational Study in Public Spaces
- Non-intrusive Interview Telephone (audio only)

Remember each project is unique and it is up to you as a committee to be satisfied that the proposed research is justifiable and will not lead to research waste.

Fig. 2 Information sheet for research ethics committees

Table 5 Main and subthemes derived from the qualitative, open-text question

Main category	Subcategory	Number of references	Illustrative statement
Comment on the survey		39	"Well presented and structured survey"
	Extra question or options needed	8	"I'm a retired clinician - nowhere to say this in the survey"
	Questions not specific enough	10	"Unable to make any nuanced response with categorical choices"
	Thanks, appreciation, offer of help	9	"Glad you are examining these matters"
Comment on specific study designs		7	"The survey should study research where non consenting bystanders may be unwittingly involved and privacy compro mised and research that involves facial recognition"
	Broader methodology concerns	5	"I consider poor study design likely to cause biased findings to be a significant risk"
	Conduct of researchers	7	"I think it depends on the intent and conduct of the researchers"
	Clinical trials	2	"I have greater experience of clinical studies and trials and I am aware this affects my perception of risks when NHS treat- ment is involved"
	Observational study	2	"If you are running a covert observational study in public that has different risks associated in comparison to a clinical controlled environment"
	Surveys	1	"Our committee is seeing increasing numbers of stud- ies where psychological screening tools, for eg anxiety and depression, are being used in anonymous online questionnaires. If they were being used in a face to face set- ting by a qualified practitioner, there are scores that would indicate that the person concerned should be urged to see further help, even though they do not provide a clinical diagnosis"
Comments on risk and benefit		25	"Risk is not directly linked to potential benefits"
Consent		3	"Consent becomes highly apposite in the context of full and understandable explanations of potential risk; we are all entitled to choose our risk level provided we are properly informed"
Context		25	"All of the above answers depend on the context, the par- ticipants, researchers experience and the potential benefit of the research"
Data & privacy		7	"There is a relationship in many people eyes between privacy and risk which I have factored into my answers"
	Anonymity	4	"I think ensuring participant anonymity wherever possible is a very important element of good ethical practice"
	Confidentiality	1	"In my view, weaknesses in study design and in particular uncertainty about the risk that a study may not have enough power to reach a valid conclusion in the public interest, are quite often hard to weigh against the risk of disclosing personal information that could be objectionable to some individuals"
PPI (patient & public involvement)		2	"I was hoping that participatory designs might have been included in the study as this affected how I answered the ear lier question about risk in all kinds of design. When studies can include participants in their design then this empower- ment/opportunity for voice can reduce the risk"
Reference to national guidance		1	"Determination of risk in part is guided by the Australian National Health and Medical Research standards. However, risk must be determined on more than methodology. Inap- propriate data management plans and publication can make low risk methodological studies into ethical nightmares. Applications must be reviewed on a case by case basis"

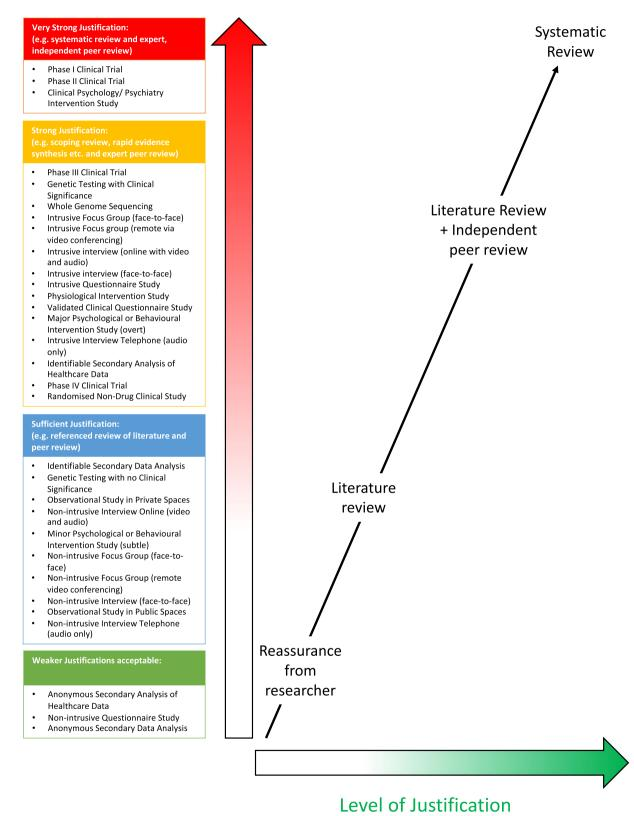


Fig. 3 A proposal for mapping levels of risk from research methodology onto levels of justification/reviews

justifying such lower-risk studies but rather that the REC may, a priori, be content with a less robust justification for this sort of study methodology. Of course, other aspects of the study such as vulnerability of the participants or other contextual issues might mean that the REC will still want to see a robust justification even with a lower-risk study methodology, but we feel that this figure could still be helpful to guide committee deliberations.

Obtaining a sample from a population of ethics committee members with experience in the critical examination of research protocols was particularly valuable with respect to commenting on both the value of our hypothesis (that methodology influences perceptions of risk) and our own survey/questionnaire design. Of the 87 free text comments, we were pleased that nine provided positive feedback on our work. Of the thirty other comments in relation specifically to our work, one particular theme with ten comments is related to the questions, or at least definitions of the different research methodologies, not being specific enough. This is not surprising as REC members are well aware that although "rules of thumb" can be helpful, the context of each and every project reviewed by a REC is vital for coming to decisions. 'Hence, we broadly agree with the comment from one respondent:

I missed the opportunity to say 'sometimes' rather than yes or no on some of the questions. A number of times my response would have been 'it depends' - as it is I think the questionnaire will give only a broad brush and rather simplistic analysis of risk appreciation related to research participants.

In addition, when compiling the list of thirty-one study methodologies, we inadvertently missed out "human challenge studies", a type of design that was subsequently widely discussed due to the COVID-19 pandemic [11]. While it would have been interesting to have included this as a study type in our survey, it should be noted that the types of methodologies used for human challenge studies are broadly covered in the thirty-one categories already included, albeit not the aspect of deliberately exposing healthy volunteers to a pathogen of interest.

Two topics that frequently occupy RECs are arrangements for consenting participants, and treating data anonymously. We therefore added two questions to determine whether these aspects affected perceptions of risk. Interestingly, in both cases, approximately twothirds of respondents felt that treating data anonymously, and ensuring participants are provided with sufficient information and the opportunity to consent, reduced risk. Such risk could not be to physical harm (as both processes are essentially administrative), so the results indicate that respondents are also viewing risk to participants in relation to social concepts such as privacy and perhaps rights to self-determination. This observation provides strong evidence that alongside the level of scientific/academic justification, RECs should also pay closer attention to issues linked to anonymity and the consenting process for higher-risk studies. Indeed, to a certain extent, this already happens, as when considering the hierarchy of methodologies, some of the lowest risk study designs are anonymous or not always able to provide information or seek consent from participants (e.g. secondary analysis of healthcare data or public observation studies). Similarly, high levels of information coupled with exhaustive consent processes are more often found in the higher-risk studies such as Phase I clinical trials.

Conclusions

In conducting this work we are not seeking to provide concrete guidance for RECs, but rather highlight the observation that research methodology does impact how REC members (and others) perceive the risk of research. While it would be a mistake for RECs to always demand the type of review we suggest, we hope that our guidance will help RECs decide whether the evidence for a study has been reviewed in an appropriately systematic way.

Supplementary Information

The online version contains supplementary material available at https://doi. org/10.1186/s13643-023-02295-1.

Additional file 1. Tables: Demographic and questions on Anonymity and Consent. Questions on Research Methodologies. Dissemination email. Participant Information and Consent. Statistical analysis of ranking by role. Statistical analysis of ranking by geographic area of employment.

Additional file 2. Qualitative data: Anonymity. Broader Methodology Concerns, Clinical Trials. Codebook - EVBRES Qu20. Comment on our Survey. Comment on specific study designs. Comments on Risk and Benefit. Conduct of researchers. Confidentiality. Consent. Context. Data & Privacy. Extra question or options needed. Observational Study. PPIE. Questions not specific enough. Reference to national guidance. Response to Reviewers ver2. Surveys. Thanks, appreciation, offer of help.

Acknowledgements

We thank the wider EVBRES consortium for discussions relating to this project and specifically Matt Westmore and Arlene McCurtin.

Authors' contributions

All authors conceived and conducted the project. SEK drafted the manuscript, and all authors agreed on the final version.

Funding

Apart from funding for travel and conference attendance supplied by the European Commission's EVBRES award, the authors did not receive specific funding for this work. We thank Hans Lund and the Western Norway University of Applied Science for support with publication.

Availability of data and materials

The datasets used and/or analysed during the current study are available from the corresponding author on reasonable request.

Declarations

Ethics approval and consent to participate

The research design and questionnaire was reviewed and given a favourable opinion by the University of Portsmouth's Science and Health Faculty Ethics Committee (review number SHFEC 2020-78).

Consent for publication

Not applicable

Competing interests

All authors received conference and travel funding from the EVBRES project. SEK is a trustee of the UK Research Integrity Office (UKRIO) and chairs research ethics committees for the UK's Ministry of Defence, Health Security Agency ,and Health Research Authority.

Author details

¹School of Health and Care Professions, University of Portsmouth, Portsmouth, UK. ²Fitzpatrick College of Nursing, Villanova University, Driscoll Hall 330, Villanova, PA 19085, USA. ³Massachusetts General Hospital Institute of Health Professions, 36 1st Ave, Charlestown, MA 02129, USA. ⁴Faculty of Public Health, Medical University of Pleven 1, Kliment Ochridski str, Pleven 5800, Bulgaria.

Received: 21 March 2023 Accepted: 25 July 2023 Published online: 01 September 2023

References

- Cooper JA, McNair L. Scientific review by the ethics committee. Jo Empirical Res Hum Res Ethics. 2014: 9.
- Lund H, Brunnhuber K, Juhl C, Robinson K, Leenaars M, Dorch BF, et al. Towards evidence based research. BMJ (Online). 2016;355.
- Health Research Authority. Peer / scientific review of research and the role of NRES Research Ethics Committees (RECs). 2012 Cited 2023 Mar 14. Available from: https://www.hra.nhs.uk/documents/60/peer-scientific-reviewof-research-and-the-role-of-nres-research-ethics-committees-.pdf.
- Savulescu J. Two deaths and two lessons: is it time to review the structure and function of research ethics committees?. J Med Ethics. 2002; 28.
- Petrova M, Barclay S. Research approvals iceberg: how a "low-key" study in England needed 89 professionals to approve it and how we can do better. BMC Med Ethics. 2019;20(1):1–13 Cited 2023 Feb 14. Available from: https://bmcmedethics.biomedcentral.com/articles/10.1186/ s12910-018-0339-5.
- Paniagua H. The ethics committee: a facilitator or barrier to research? Pract Nurs. 2012;23(2).
- Trace S, Kolstoe S. Reviewing code consistency is important, but research ethics committees must also make a judgement on scientific justification, methodological approach and competency of the research team. J Med Ethics. 2018;medethics-2018-105107. Cited 2018 Oct 3. Available from: http://www.ncbi.nlm.nih.gov/pubmed/30217933.
- 8. European Commission. EVidence Based RESearch. 2018. Cited 2023 Jun 27. Available from: https://evbres.eu/about/about-evbres/.
- cochrane.org. An introduction to different types of study design. 2021. Cited 2023 Jun 27. Available from: https://s4be.cochrane.org/blog/2021/ 04/06/an-introduction-to-different-types-of-study-design/.
- 10. Jisc Online Survey. [Cited 2023 Mar 14. Available from: https://beta.jisc.ac. uk/online-surveys.
- Williams E, Craig K, Chiu C, Davies H, Ellis S, Emerson C, et al. Ethics review of COVID-19 human challenge studies: a joint HRA/WHO workshop. In: Vaccine. 2022.

Publisher's Note

Springer Nature remains neutral with regard to jurisdictional claims in published maps and institutional affiliations.

Ready to submit your research? Choose BMC and benefit from:

- fast, convenient online submission
- thorough peer review by experienced researchers in your field
- rapid publication on acceptance
- support for research data, including large and complex data types
- gold Open Access which fosters wider collaboration and increased citations
- maximum visibility for your research: over 100M website views per year

At BMC, research is always in progress.

Learn more biomedcentral.com/submissions

